3D Secure Cyber and Online Behaviour Game

Pre-Requisite Knowledge and Skills

- 1. Understand the basics of secure cyber and online behaviors
- 2. Be able to navigate 3D game environment with WASD keys and trigger a dialogue with E key

Learning Objective:

- 1. Understand the appropriate cyber and online behavior
- 2. Be able to identify the phishing email and legitimate email.
- 3. Be able to know how to handle phishing emails.
- 4. Be better aware of phony phone calls and developing countermeasures.
- 5. Be able to know how to handle personal information.

Recommended Running Environment and Software:

- 1. Computers Running Windows 7 or Window 10 x64 OS
- 2. Unity3D Exe files and data folders of 3D secure online behavior game

Instructional Material:

- 1. 3D Secure Cyber and Online Behavior Game
- 2. In-game Instructions of Gameplay
- 3. PPT Lecture Slides

Video Demonstration:

1. to be developed

Lab Assessment:

1. Windows OS

Lab Instructions



Cyber and Online Behavior Game Scene

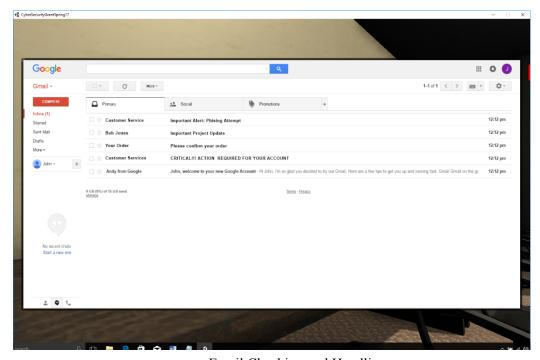
Use W, A, S, D, keyboard key to walk around.

Use E keyboard key to check emails.

Use R keyboard key to pick up smart phone

Case 1: Check emails using computer

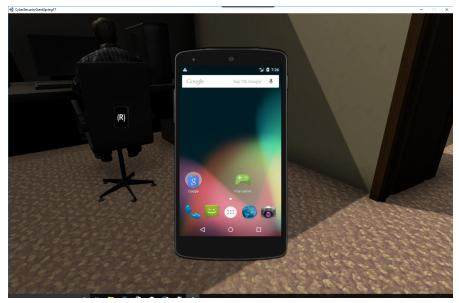
• In this case, you need to identify legitimate and phishing emails and handle them appropriately.



Email Checking and Handling

Case 2: Using Smart Phone

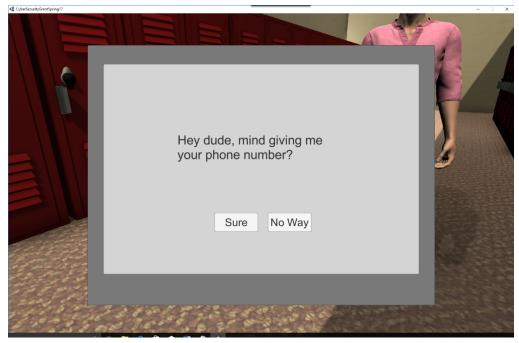
• In this case, you need to appropriately handle smart phone apps such as, phone calls, messages, web browsers and etc.



Smart Phone Screen

Case 3: Protect your personal information

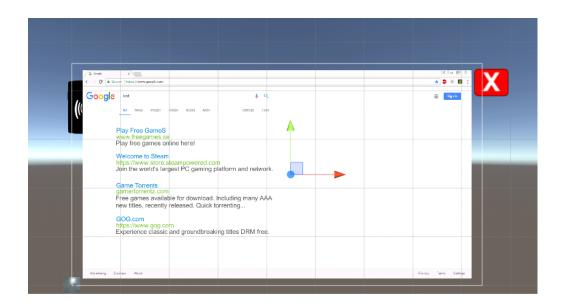
• In this case, you need to appropriately handle your personal information.



Dialogue Scene

Case 4: Choosing a reliable link

• In this case you need to pick reliable and safe links on a search engine



Discussion

- What is the risk and consequence of mishandling phishing emails?
- What is the risk of mishandling text messages, phony phone calls, and fake website?
- What is the risk of releasing your personal information?